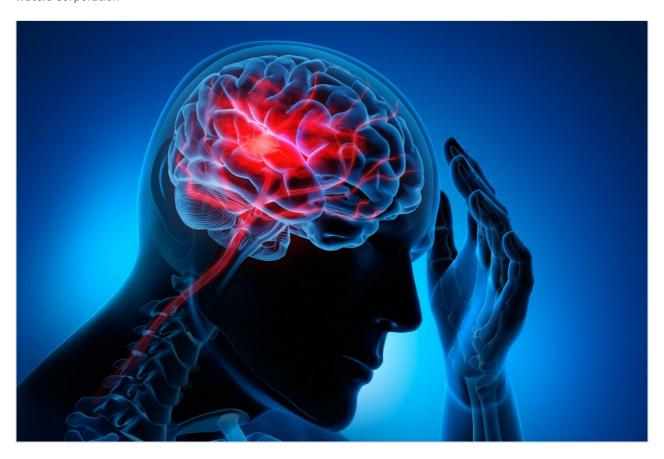
# Waters™

アプリケーションノート

# Isolation of Impurities in Drugs using SunFire Columns

Fang Xia, Claude R. Mallet, Diane M. Diehl

**Waters Corporation** 



# **Abstract**

This application note details about isolation of impurities in drugs using SunFire Columns.

#### **Benefits**

SunFire  $C_{18}$  analytical and OBD preparative columns are designed to provide maximum loadability in simple mobile-phase conditions, accurate scalability, and high peak capacity. They are ideal for isolating impurities in crude drug samples.

### Introduction

Nimodipine is a calcium-channel blocker, which acts on blood and heart vessels. Several impurities may be formed during its synthesis. The existence of impurities even in small amounts may influence the efficacy and safety of drugs. Identification of impurities is important to get insight of pharmaceuticals. Advanced analytical technologies, such as HPLC and MS-MS, are efficient ways to detection those trace impurities.

SunFire  $C_{18}$  Columns are engineered with highly pure raw materials and a tightly controlled synthesis process. These columns provide high efficiencies, maximum loading, and symmetric peak shapes for the analysis of acids, neutrals, and bases. SunFire  $C_{18}$  preparative columns are manufactured with the Optimum Bed Density (OBD) design to deliver consistent column-to-column performance, unmatched column lifetime with DMSO sample diluents, and accurate scalability.

# Experimental

#### **HPLC Conditions**

Columns: SunFire  $C_{18}$  4.6 x 100 mm, 5  $\mu$ m and 19 x 100

mm, 5µm

Mobile phase A: 0.1% formic acid in water

Mobile phase B: 0.1% formic acid in acetonitrile

Flow rate: 1.4 mL/min analytical, 23.9 mL/min preparative

Analytical gradient: 10-min linear from 30% to 90% B, with 1 min

initial hold time

Preparative gradient:	10-min linear from 30% to 90% B with 1.97 mir
Preparative gradient:	10-11111 tillear 110111 30% to 90% b With 1.97

initial hold time

Injection volume: 200 μL (analytical) and 3400 μL (preparative)

Sample: Crude nimodipine prepared in DMSO at 30

mg/mL

Total mass loading: 6 mg (analytical), 102 mg (preparative)

Detection: UV at 290 nm

Instrument: Waters AutoPurification System

#### **MS Conditions**

Interface: Positive-mode ESI

Capillary: 3.5 kV

Cone: 30 V

Source temperature: 150 °C

Desolvation temperature: 250 °C

Cone gas flow: 50 L/h

Desolvation gas flow: 250 L/h

Instrument: Waters Micromass Quattro micro API

## **Results and Discussion**

The separation of nimodipine and four impurities on the analytical column is shown in Figure 1A. The total

load is 6 mg. The chromatograms are baseline enhanced in order to identify the impurity peaks. As shown in the figure, closely eluting impurity 2 has been detected and separated from nimodipine. The separation was proportionally scaled-up and run on the preparative column as shown in Figure 1B. Note the direct scale up, excellent peak shapes, and total mass load of 102 mg. Each peak in Figure 1A was collected in separate vials first, and then analyzed using MS-MS. Nimodipine has the molecular weight of 418.1 (peak N). The daughter ion scan of 419 was shown on Figure 2, top one. Similarly, the daughter ion scan was applied to get further structural information on peaks 1, 2, 3, and 4. Finally, we determined the structures based on the MS-MS data as shown in Figure 2.

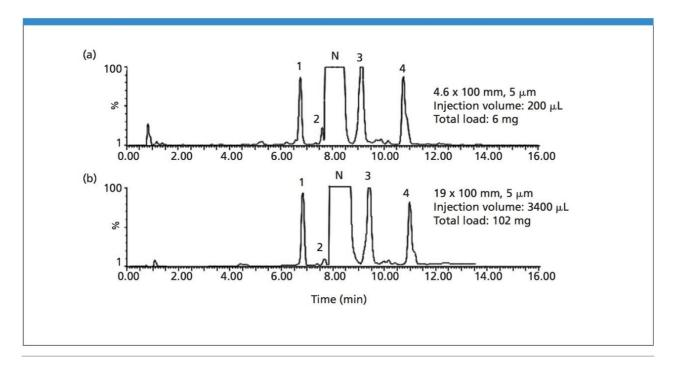


Figure 1. Scale-up of the separation of nimodipine and four impurities from analytical to preparative SunFire  $C_{18}$  columns. A) SunFire  $C_{18}$ , 4.6 100 mm, 5  $\mu$ m. B) SunFire  $C_{18}$ , OBD, 19 x 100 mm, 5  $\mu$ m. Peak annotation: Nimodipine (N) and its impurities (1-4).

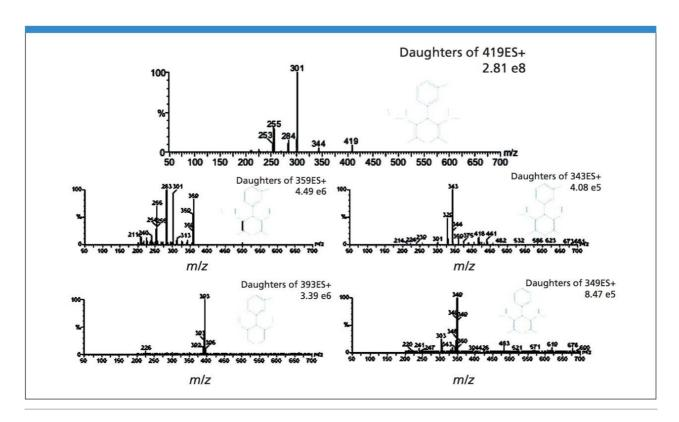


Figure 2. The mass spectrum and proposed structure of each impurity.

# Conclusion

Highly efficient isolation and direct scale-up are observed on SunFire  $C_{18}$  analytical and preparative columns. This column technology ensures rapid target purifications with minimal chromatographic development. The combination of Waters' chemistry and triple-quadrupole mass spectrometers is a powerful tool for drug impurity profiling.

#### **Featured Products**

AutoPurification System <a href="https://www.waters.com/10007147">https://www.waters.com/10007147</a>

WA41939, June 2005

© 2021 Waters Corporation. All Rights Reserved.